

### CITY OF STAMFORD STATE OF THE CITY

July 6, 2020 Board of Representatives

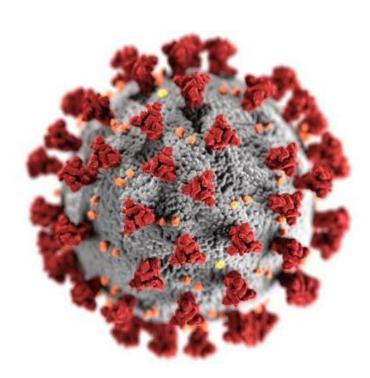
# STATE OF THE CITY

**COVID-19 In Stamford** 

Stamford Pandemic Economy & City Budget

Future Challenges & Priorities

### COVID-19



#### One of the most significant events of our lifetime . . .

- Global Pandemic
  - Over 535,000 fatalities worldwide, and climbing.
  - Over 132,000 fatalities in the U.S., and climbing.
  - Over 4,300 fatalities in Connecticut.
  - 200 reported fatalities in Stamford.
- Public Health Crisis
  - Highly Contagious.
  - Significant portion of people with COVID-19 have no symptoms but still spread the disease. Significant spread occurred before full awareness of the extent of the disease.
  - No vaccine, no cure.
  - Limited access to Testing & PPE as crisis unfolded.
- Recession
  - Greatest and most rapid increase in unemployment since the Great Depression

## **COVID-19** Stamford's beginning



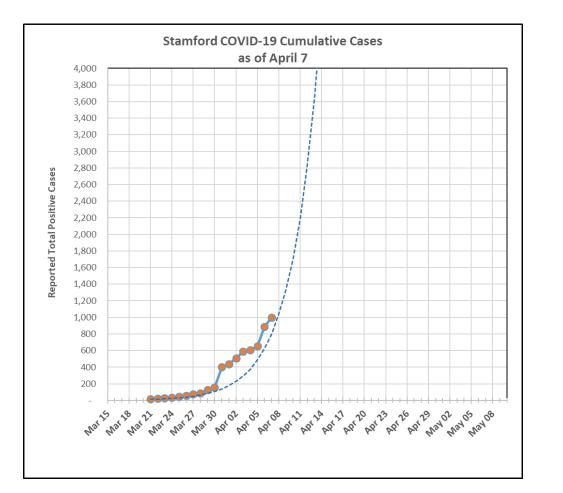
**March 6:** Mayor Martin requires hand sanitizing of everyone entering Government Center and enhanced cleaning protocols.

"... a storm is coming in the form of COVID-19"

- March 7: Stamford's St. Patrick's Day Parade
- **March 8:** Governor Lamont announced Connecticut's first COVID-19 positive case, a Wilton resident
- March 9: Contingency Planning by Stamford's Administration Cabinet

#### March 10:

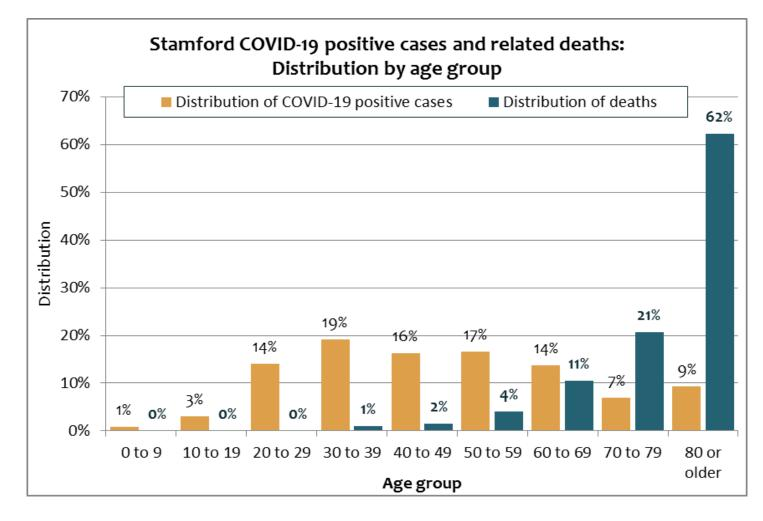
- Lamont declares a public health emergency
- City announces it is minimizing non-mandatory meetings and out-ofstate travel restricted for City employees
- Senior Center cancels activities
- Stamford Hospital reports its first symptomatic patient
- The City presents it's budget to the Board of Finance and Board of Representatives
- March 11: City Managers meeting focused on COVID-19
- First case of Stamford resident testing positive on March 11.
- First fatality in Stamford was former city Representative Anthony "Tony" Spadaccini who died March 25 at age 54.



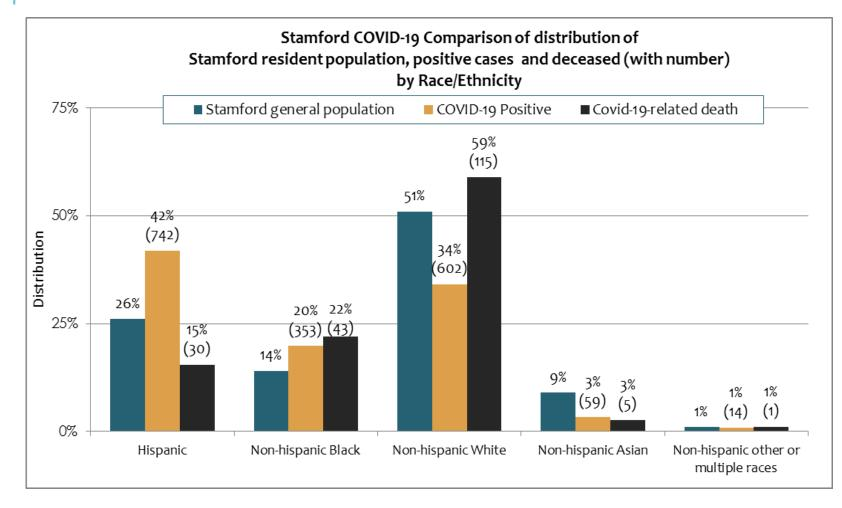
As of April 7 — four weeks after Stamford's first case — **detected** COVID-19 cases were growing exponentially

Stamford, perhaps the most vulnerable of any Connecticut city, was hit early and hit hard:

- Near New York City, the regional epicenter of disease
- Diverse population in urban setting
- Many Nursing homes & Senior Care facilities
- Low proportion of population in local colleges



This disease was particularly lethal to older individuals and those with comorbidities.



Stamford's Hispanic population had the greatest relative incidence of the disease, but non-Hispanic Blacks and Whites had the highest fatality rate.

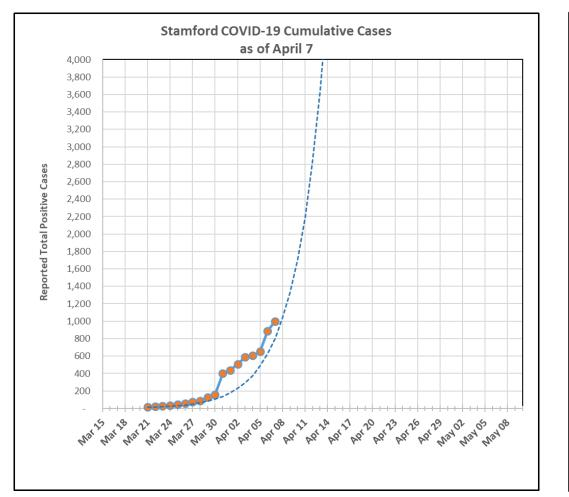
data downloaded with 3,293 total positive cases,1,763 (54%) with race/ethnicity information (data downloaded June 22, 2020).

Source: Stamford Health Department, Connecticut Electronic Disease Surveillance System (CTEDSS),

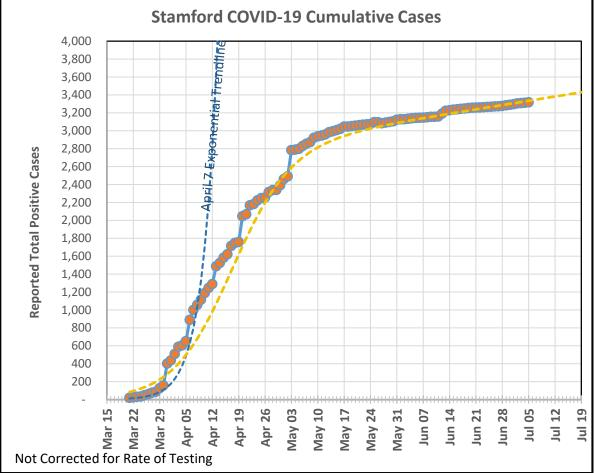
### WHAT A RIDE THE LAST 3 MONTHS HAVE BEEN . . .



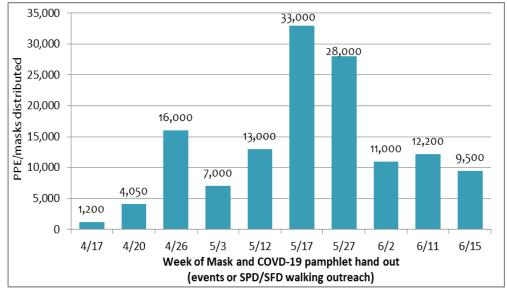
- Public Health Emergency declared by Governor Lamont
- Economy "Shutdown" in Stamford and the State
- Schools closed, implemented "Distance Learning"
- City Launched "Stamford Together", a Volunteer Program with the Board of Representatives
- City opens UConn dormitories for potential COIVD-19 patient isolation demand
- Testing for COVID-19 by City with Partners
  - Frontline Responders
  - Nursing Homes
  - Targeted Testing
  - All City Employee Testing
- Numerous reverse 911 calls many in Spanish announcing new restrictions, need for masks & social distancing, and availability of testing.
- Numerous Food Drives organized by nonprofits, organizations, residents.



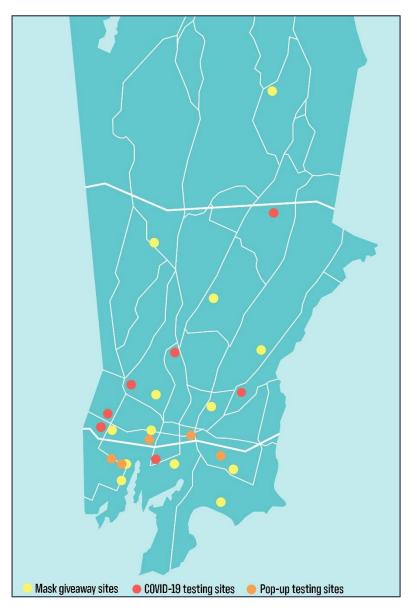
#### "Flattening the Curve" Even as virtually all City services continued







Free Face-Mask Distribution totals 130,000+



Mask distributions throughout Stamford

### **COVID-19 CITY SPONSORED/COORDINATED TESTING**

### The City pushed to increase testing capacity in Stamford



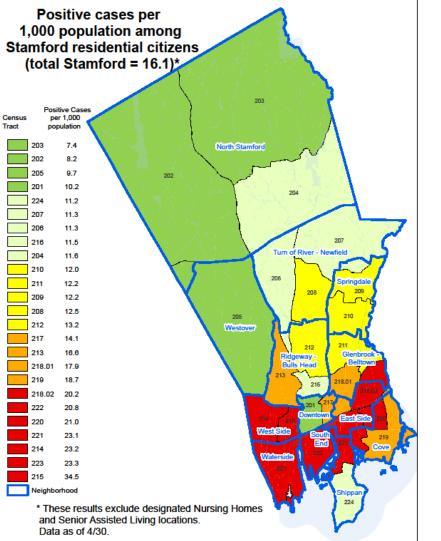
Published phone numbers & website for residents to arrange for testing,

Stamford Social Services & Health Department helped arrange testing for citizens without primary care physicians or insurance.

#### City began testing of:

- First Responders (Fire, Police, SEMS, nurses, etc.)
- Employees of Nursing Homes & Senior Living Facilities
- All City Employees (with State)

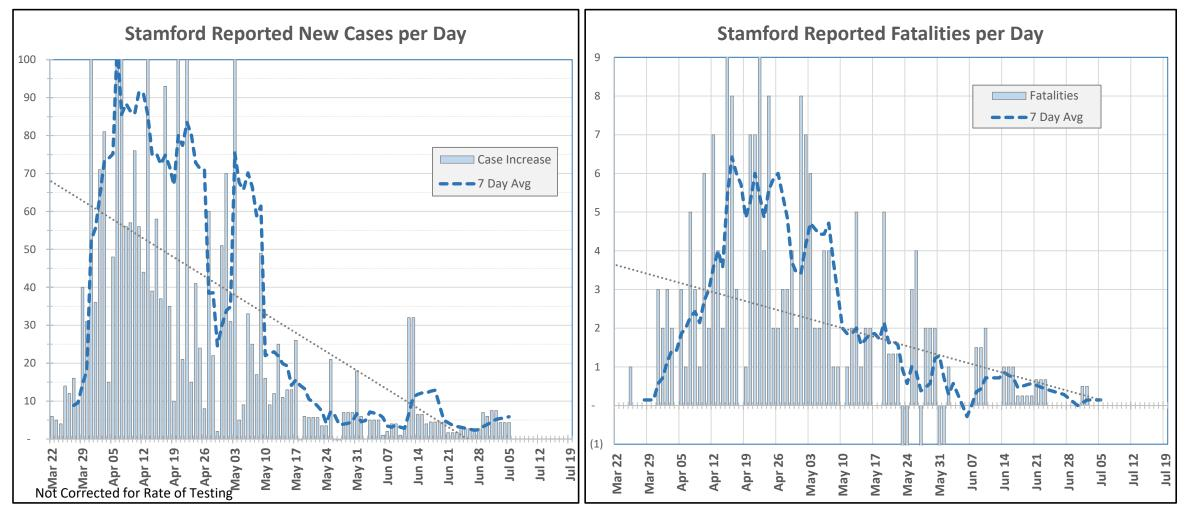
Testing Partner/Provider	Site
Murphy Medical Associates	Cummings Beach
DOCS Urgent Care	2001 W. Main Street
Stamford Health	Stamford Hospital
Stamford Public Health	Westhill High School



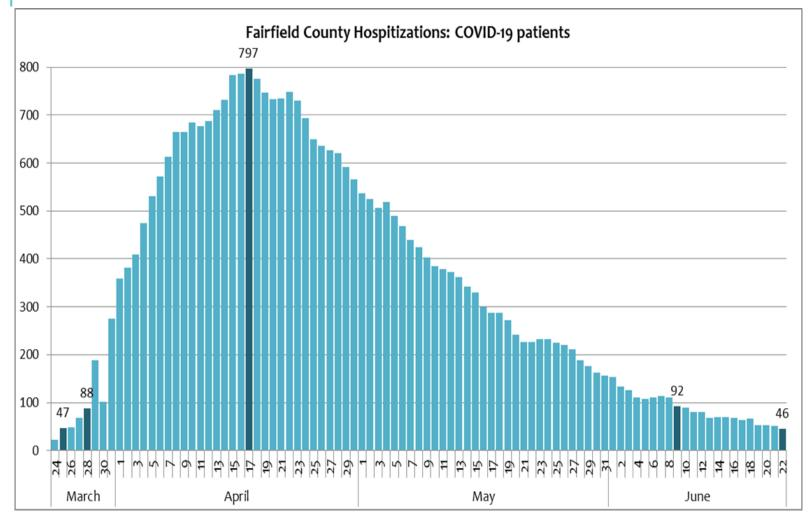
Once confidential HIPPA data was obtained, the City was not only able to identify neighborhoods with greater infection rates – it was able to target specific address locations with high rates of infection.

Date	Location and Testing Partner	# Tested			
May 2	Bethel AME – New Neighborhoods	180			
May 5	Stamford Fire HQ – Multifamily Residential Building(s)	117			
May 14	83 Lockwood – Charter Oak, DOMUS, P2P	74			
June 5	75 Selleck Street – Building One Community	140			
June 8	Downtown Stamford – Charter Oak	106			
June 18	Faith Tabernacle (29 Grove Street) - Dr. Fortt, NAACP, Concerned Clergy Coalition and Vita Partnership	75			
June 20	Rose of Sharon (652 Glenbrook) - Dr. Fortt, NAACP, Concerned Clergy Coalition and Vita Partnership	85			
June 27	Union Baptist Church (805 Newfield Ave) - Dr. Fortt, NAACP, Concerned Clergy Coalition and Vita Partnership	165			
July 11	House of Prayer (Stillwater Ave – location and additional church partners TBD) - Dr. Fortt, NAACP, Concerned Clergy Coalition and Vita Partnership	TBD			
Note – some targeted testing locations omitted to maintain confidentiality					

The number of new cases per day, and fatalities, have sharply declined.



### COVID-19

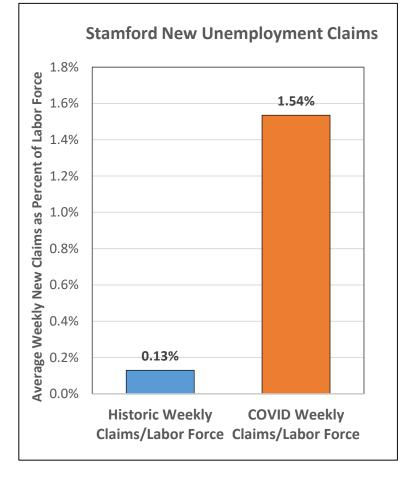


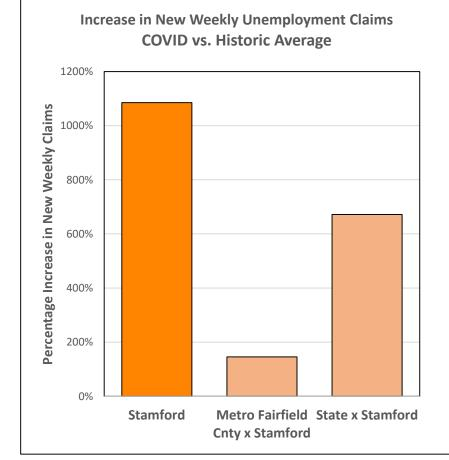
The number of patients hospitalized with COIVD-19 has declined in Fairfield County.

Figure shows the number of patients currently hospitalized with COVID-19 in Fairfield County based on data collected by the Connecticut Hospital Association. The location of hospital is used, not patient residence, reporting the number of patients currently hospitalized. Source: Data from Connecticut Hospital Association, as reported by <u>CT.gov</u> (data downloaded June 24, 2020)

### **STAMFORD ECONOMY**

COVID-19 and the economic shutdown have hit Stamford particularly hard





In March, weekly unemployment claims rose much faster in Stamford compared to the remainder of Fairfield County and the State

Expense Budget (\$,000)	FY 19-20 Prior Year	FY 20-21 Submitted	FY 20-21 Final	Final vs. Prior Year	Final over Prior Year	Notes
City Operations	149,032	152,743	143,971	(5,061)	-3.4%	Layoffs or Salary Freeze
Community Grants	12,939	13,755	12,918	(21)	-0.2%	
Financial Obligations	138,024	146,238	140,750	2,726	2.0%	Pension/OPEB increase, Health Benefits redu
Oither Transfers	14,682	1,458	958	(13,725)	-93.5%	
BoEd	283,070	301,540	285,555	2,485	0.9%	Layoffs or Salary Freeze
Ed Support	8,747	5,858	5,483	(3,264)	-37.3%	Savings from Elmcroft/Westover lease
Contingency	5,549	8,400	8,400	2,851	51.4%	_
TOTAL BUDGET	612,043	629,991	598,035	(14,008)	-2.3%	-
ey Revenue Elements (\$,000) Auto	13.080	13.183	9.111	(3.969)	-30.3%	
Auto	13,080 16,830	13,183 17,211	9,111 14,903	(3,969) (1,927)		
	13,080 16,830 19,159	13,183 17,211 19,226	9,111 14,903 13,792	(3,969) (1,927) (5,366)	-11.5%	
Auto Intergovernmental Revenue	16,830	17,211	14,903	(1,927)	-11.5% -28.0%	Reduced tax collection Rate
Auto Intergovernmental Revenue Departmental Revenue	16,830 19,159	17,211 19,226	14,903 13,792	(1,927) (5,366)	-11.5% -28.0%	Reduced tax collection Rate
Auto Intergovernmental Revenue Departmental Revenue Uncollected Real Estate Taxes	16,830 19,159 (5,645)	17,211 19,226 (5,973)	14,903 13,792 (34,986)	(1,927) (5,366) (29,341)	-11.5% -28.0% 519.7%	Reduced tax collection Rate 
Auto Intergovernmental Revenue Departmental Revenue Uncollected Real Estate Taxes (Net Reserves)	16,830 19,159 (5,645) (16,002)	17,211 19,226 (5,973) (15,438)	14,903 13,792 (34,986) (15,315)	(1,927) (5,366) (29,341) 687	-11.5% -28.0% 519.7% -4.3%	_

FY 20-21 is a significant challenge:

- City Operations budget is below prior year
- BoEd budget is only
   0.9% above prior year
- Deferred tax collection is ~\$30 million

Actions required to meet two distinct budget issues:

- 1. Operating budget cuts in both the City and BoEd . . . require agreements with Unions to freeze wages or layoffs
  - In April, my cabinet and other pay plan staff (32 total employees) took a voluntary pay reduction to salary rates paid in 2018 and agreed to forgo their annual raise
  - Two major City unions UAW and MAA have recently agreed to a wage freeze for FY19-20 and a reopener for FY20-21 in exchange for no layoffs
  - Other City unions are in negotiations (Police, Fire, Nurses, IUOE, Custodians, etc.)
  - First round of Layoff notices were sent today
- 2. Deferred Taxes . . . Short-term borrowing or use of undesignated Fund Balance/Rainy Day fund to offset lower tax collection rate (with anticipation taxes will be collected in future year(s))

# Other Factors That Can Impact the City's Financial Outlook and Operations

#### **Financial Uncertainties**

- State, Regional, and National Economic Recovery
- Local Businesses Recovery
- City Overall Tax Collection
- Municipal Funding Payments from the State
- Federal Aid Received
- Commercial Development
- Residential Housing Demand

#### Health Outlook

Potential for a Second Wave of Infections

#### Dealing With Smaller Budgets

#### Will Focus On:


- Finding Ways To Make Staff More Efficient And Productive
- Prioritizing the Most Important Work
- Eliminate Work That's Not Critical Or Rarely Used/Requested
- Reorganize Work / Restructure Services
- Departments Need To Look At New Ways To Deliver Services

#### But some Service Reductions are almost certain





### FUTURE CHALLENGES & PRIORITIES REOPEN STAMFORD & RECOVERY STAMFORD



#### Phase 1: May 20

- Museums, Offices, Restaurants, and Retail
- Provided guidelines to businesses

#### Phase 2: June 17

- 90% of businesses reopened
  - Personal services
  - Gym and Athletic facilities (@ 25% of capacity)
  - Libraries
  - Outdoor events

#### Phase 3: Mid-July (suspended today)

- Indoor private gathering limit raised from 25 to 50
- Outdoor private gatherings raised to 100 to 250
- Outdoor event venues raised from 25% to 50% of capacity
- Bars to remain closed

### **POLICE CHIEF TIM SHAW**



Police Chief Tim Shaw sworn-in on April 9, 2020

- Started career at Stamford PD in 1988
- Rose from Officer to Assistant Chief by 2015
- Police Chief of Easton, CT since 2015

#### Police Chief priorities:

- State and Federal accreditation of department
- Expanded community policing
- New technology and systems
- Reform in response to protests...

### Stamford Continues as the Safest City in New England

### FUTURE CHALLENGES & PRIORITIES MODERNIZING COMMUNICATION SERVICES

The COVID-19 Pandemic has accelerated the need for modernizing our services and practices

**Remote Government Meetings** 

Livestreaming videos and conferencing

Extension of Stamford's video archive of meetings

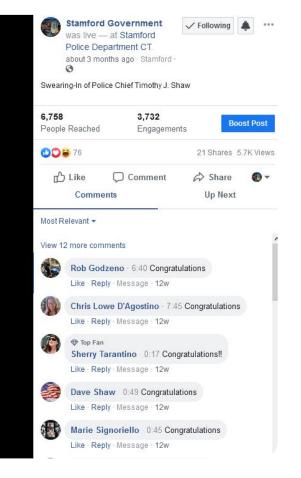
Stamford's COVID-19 Situation Daily Newsletter read by thousands of residents

Daily updates shared on Channel 79

All major Connecticut cities have recognized communications personnel including Danbury, Norwalk, Hartford, New Haven, and Bridgeport



Police Chief Swearingin was Live Streamed



### FUTURE CHALLENGES & PRIORITIES: POLICE REFORM

First protest in Stamford on Sunday, May 31

 8-minute kneel with attendees & Chief Shaw to commemorate the death of George Floyd.


Mayor's Office has met with NAACP, Justice for Brunch, and other local activists about potential reform

Updating police policies – consistent with previous goal of getting Stamford Police accredited.

- Implement duty for officers to intervene when observing excessive force.
- Warning before shooting, no shooting at vehicles
- Require de-escalation

• Etc.

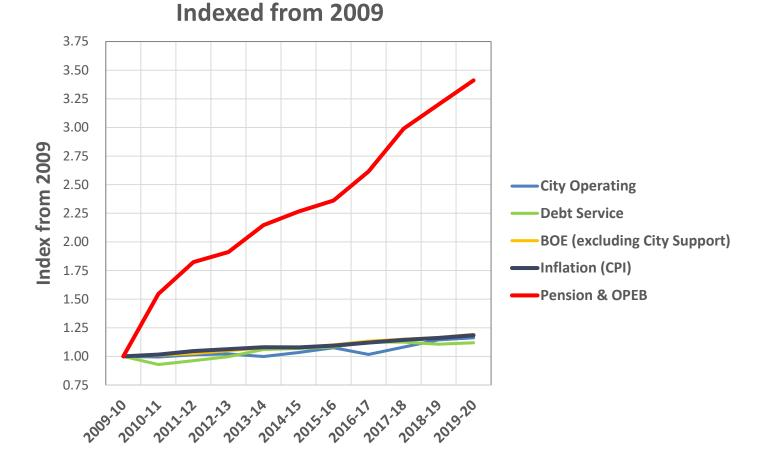
Police Commission to take a more active role in reviewing Police complaints and interacting with community.



### FUTURE CHALLENGES & PRIORITIES UNFUNDED PENSIONS & OPEB

Funding past pension & OPEB obligations continues to be the major budget challenge.

City & BoEd Operating budgets and Debt service per capita are increasing at a rate less than inflation



**Trend in Budgets per Capita** 

### FUTURE CHALLENGES & PRIORITIES MODERNIZING SCHOOL FACILITIES

#### Mold Task Force has become Stamford Asset Management Group

- Identified major repairs now in progress
- Identified building maintenance as point of concern for longevity of school buildings

Stamford's elementary, middle, and high school student bodies continue to grow:

 Absorbing the increase of students from closure of Trailblazers, Stamford Academy, and Trinity Catholic

Long-Term School Facilities plan is needed



### FUTURE CHALLENGES & PRIORITIES: STAMFORD'S MALL

Owners of Stamford Town Center listed the property for sale in 2019

- Discounted rates offered to stores that move to Norwalk's SoNo Collection
- Stamford's retail market is strong outside of the mall (pre-COVID)
  - 80% occupancy in downtown store fronts



National trend: Malls are going out of business across the country

Opportunity to realign Stamford's downtown with resident preferences

Opportunity to realign Stamford's downtown

### FUTRE CHALLENGES & PRIORITIES INFRASTRUCTURE



Paving – Stamford needs to invest \$6+ million per year for 10 years to catch-up:

- From 2007 to 2017 only spent \$2.95 million a year.
- Since 2018, averaging more than \$7.5 million per year

#### Storm Basins/Manholes

#### Transportation & Traffic:

- Boxer Square
- Oaklawn Avenue
- West Main & West Avenue
- Summer Street Pedestrian Bump Outs
- Washington & Pulaski widening
- Greenwich Avenue & Davenport Roundabout
- Resynchronized Traffic Lights & Upgraded Fiber Optics
- Etc.

Heavy Equipment (Garbage trucks, etc.)

Must continue to invest in infrastructure during economic recovery to ensure Stamford's long term success.

### STAMFORD MANAGERIAL LEADERSHIP



Traffic Engineer Garrett Bolella awarded by the Fairfield Business Council for contributions to Transportation



Bureau Chief Jim Travers was awarded Herbert S. Levinson Transportation Leadership Award from the Connecticut Chapter of the Institute of Transportation Engineers

### FUTURE CHALLENGES & PRIORITIES MODERNIZING IT INFRASTRUCTURE

Remote work, and in-person work, requires reliable technology

City of Stamford software is generally outof-date

- HR systems, Accounting Systems, and Payroll Systems
- Often unable to quickly and reliably obtain reports from existing data systems

HT135MP	I City of Stam	City of Stamford				
	Purchasing/Receiv	ing	Menu	11:18:42		
Select	one of the following:					
1.	Requisition entry	12.	Receipts - ve	ndor orders		
2.	Requisition approval	13.	Requisition in	nquiry		
		14.	Purchase orde	r inquiry		
4.	Requisition buyer processing	15.	Blanket order	inquiry		
5.	Inventory reorder processing	16. Inventory reorder report				
6.	Purchase order entry/change	17. Orders/receipts activity rpt				
7.	Print purchase orders	18.	Daily p.o. ac	tivity report		
8.	Print manual purchase orders	19.	Purchase orde	r report		
9.	Vendor order entry/change	20.	Vendor delive	ry report		
10.	Receipts processing	21.	Requisition p	urge		
11.	Invoice processing	22.	Requisition b	uyer assignment		
90.	Sign off					
Selecti	on					
== > 2			Vers	ion: 9.1.18.3.0		
			Date instal	led: 12/08/2018		
F3=Exit	F5=Refresh F6=Display messages	F9	=Command line			
F14=Wor	k with submitted jobs	F1	5=Calendar	F24=More keys		

HTE "Green Screen" Technology

Stamford is 1 of 4 cities in the United States still using this outdated HTE financial system.

### FUTURE CHALLENGES & PRIORITIES MODERNIZING IT INFRASTRUCTURE

Department	Original Application	Process Improvement	Software Transition	
Payroll Department	~1980 Ceridian	Redesign payroll processing model	Updating to cloud- based Ceridian	
ERP	~1980 HTE	Initial needs assessment underway	Vendor to be selected	
Building Department	2013 Viewpoint Permit	Implemented a more efficient Customer approval and routing process	View Point Cloud 2020	
Health Department	Manual Process & Access Database	Allow online permitting, renewals, and payments	View Point Cloud 2020	
Land Use & Zoning	Manual	Comprehensive permitting system communicating with Health, Engineering, & Building Department	View Point Cloud 2020	
School Facilities	Maintenance Direct	Improved Work Order System and Asset & Mechanical Systems Inventory & PM schedule	Asset Essentials	
Vehicle Maintenance	Chevon (no longer supported)	Can't get PM history and parts inventory without crashing software	Agile Fleet – adding module	
Citizen Services (Fix it Stamford	2011 GovQA	Adding performance metrics & work orders	VEOCI	
Parking Violation System	2014 MCS	Implemented a consolidated enforcement and permitting data base	Implementing 2019 Passport	

### FUTURE CHALLENGES & PRIORITIES: OMNIBUS ZONING TEXT CHANGE



# Stamford's Zoning Board working to update our zoning regulations

#### Already approved:

- Sustainability Scorecard: Grading buildings for energy efficiency and other metrics
- Publicly Accessible Amenity Spaces: Design guidelines for amenity spaces for the public
- Residential-High Density: Stricter requirements for new apartments or condominiums

#### Upcoming:

- Expanding Below Market Rate housing program
- Electric vehicle incentives
- Pedestrian-orientated sidewalk redesigns and street trees
- Parking for bicycles
- Tools for Historic Preservation

### PLANNING FOR THE FUTURE

- Improving capacity and quality of our schools
- Improving our Infrastructure (road, intersections, facilities, etc.)
- Modernizing our Systems (Finance, Payroll, Citizen Service, Permitting, etc.)
- Improving our Parks:
  - Veterans Park
  - Soundwaters at Boccuzzi Park
  - Mill River Greenway from the Sound to New Canaan
- Addressing our enormous long-term structural costs and liabilities (Pensions/OPEB)
- Expanding/Enhancing UConn
- Improving Stamford Transportation Center



